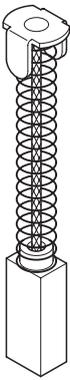
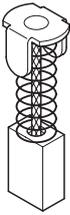
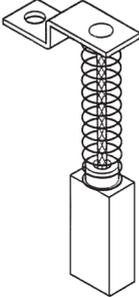
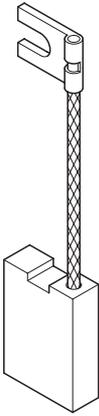
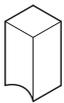

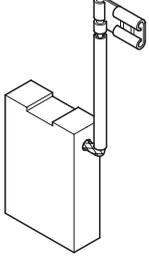
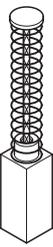
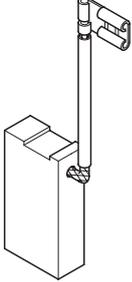
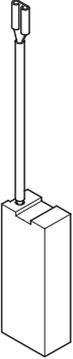
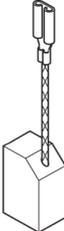

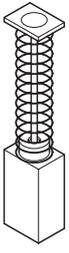
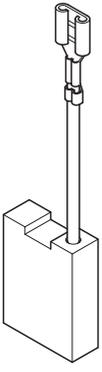


SPAZZOLE ADATTABILI PER UTENSILI

ADAPTABLE BRUSHES FOR TOOLS

BLACK & DECKER
ELU
NOVITÀ
NEW

Articolo Art.	Dimensioni mm. Dimensions mm.	Impiego Use	Figura Figure
1000	5.1x8x12	SEGHETTI / SAWS - ATS.8CX - K5600E - KS700PE - KS850SLW	96
1002	6x6x13	SMERIGLIATRICI / LAPPING MACHINES - P54/16	17
1833	6x6x14/19	TRAPANI / DRILLS - 6L-6/8M/8L2V/8GM	22
1702	6x6x15	TRAPANI / DRILLS - HM-GD-GM-HG AVVITATRICI / TORQUE MACHINES - HV25D	38
1005	6x6x15	LEVIGATRICI / SANDERS - DN67	38
1011	6x7x13.5	TRAPANI / DRILLS - BD562-BD564	90
1003	6x8x13.5	SMERIGLIATRICI / LAPPING MACHINES - P5411- P5412 - P5413 P5415 - P5416 - P5417 - PL82A - PL82A2 - BD12 - BD14	65
1899	6x8x15	SMERIGLIATRICI / LAPPING MACHINES - MAG 101/102 - DN12 - P.55/02	19
1838	6x8x15/18	SMERIGLIATRICI / LAPPING MACHINES - LAM - LEM LEVIGATRICI / SANDERS - OR - DN PIALLETTO / SPLANE - P71 - O1	50
1004	6x8x15	LEVIGATRICI / SANDERS - P63/03	38
2120	6x8x16.5	TRONCATRICE / CUT OFF SAW - BD700 - BD800 - DN57 - DN800 DN810 - DN 820 - SR300 - SR700 SEGA CIRCOLARE / CIRCULAR SAW - P3703 B&D DE WALT	2
1012	6x8x18	MARTELLO / HAMMER - P80/20	80
1082	6x8x18	TRAPANI / DRILLS - BD423A - BD425RE - D425RE	40
1830	6x8x20/22	TRAPANI / DRILLS - 10 - 13 - 16SD - 23/322V SMERIGLIATRICI / LAPPING MACHINES - ANS/B - LEV 30	1
1001	6x12.5x24	SMERIGLIATRICI / LAPPING MACHINES - P59/22 - BI700 - P57/23 B&D DE WALT	36
1704	6.2x6.2x11	TRAPANO / DRILL - DNS	38
1703	6.2x6.2x13	TRAPANI / DRILLS - CK500 SMERIGLIATRICI / LAPPING MACHINES - SAG500/550 DN 10 AVV.SV/7V-SAB-SAT-P71/O3	17
1772	6.2x9.3x17/15	MARTELLI / HAMMERS - MD2032 - MD2038 - P80/32 - P80/38	5
1840	6.2x12x24	TRAPANI / DRILLS - M232/262/322/R SMERIGLIATRICI serie PAG vecchio tipo/ LAPPING MACHINES series PAG old type	6
1084	6.3x8x13.5	SMERIGLIATRICI / LAPPING MACHINES - DW451A/B-DW451KA-WS12EA/B WS14EA/B/C-WS14EKA/B-WS14B/C	46
2123	6.3x12.5x23.5 Con autostacco with automatic disconnection	SMERIGLIATRICI / LAPPING MACHINES - BD2018 - BD2023 - DN2023 PL85A - SR283E - P5724 - P5732 - P5741 - P5922 - P5924 - P5932 P5952 - S900 SEGA CIRCOLARE / CIRCULAR SAW - P3902 TRONCATRICE A DISCO / DISK CUT OFF SAW - P3201 - P3202	20
1837	ø 6.3x13/14	TRAPANI / DRILLS - M500/520 - M700/720	55
1841	6.3x16x22	SMERIGLIATRICI / LAPPING MACHINES - SMEA 622/822 SMERIGLIATRICI / LAPPING MACHINES - PAG N.T. SMEA P.59/03-P.59/12-P.59/16	6
1087	6.5x8x15	SMERIGLIATRICI / LAPPING MACHINES - KG65A - KG72A - KG90A	48
1009	6.5x16x24	SMERIGLIATRICI B&D - ELU - DE WALT / LAPPING MACHINES P57/52-P59/32-P59/52-P59/33-P57/22-P59/21-P59/41	20
2124	7x12x25	SMERIGLIATRICI / LAPPING MACHINES - SMEA/B - SMEA/C	1

 1	 2	 5	 6	 17	 19	 20
 22	 36	 38	 40	 46	 48	 50
 55	 65	 80	 90	 96		